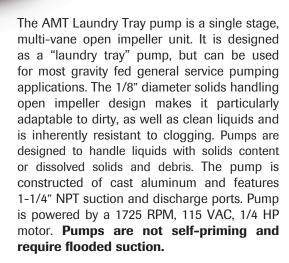
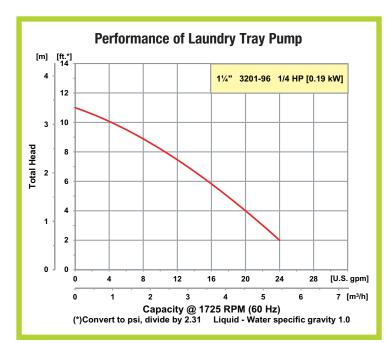


- Cast Aluminum Construction
- Buna-N Mechanical Seal and O-ring
- 1-1/4" NPT Suction and Discharge Port
- Solids Handling and Dirty Water Design
- Maximum Temperature 180° F
- Maximum Flow 24 GPM
- Maximum Head 11 Ft. (5.2 PSI)
- Self-Cleaning, Semi-Open Impeller
- 1/4 HP, 115 VAC Single Phase Open Drip Proof (ODP) 1725 RPM 48Z Frame Motor
- Continuous Duty Motor





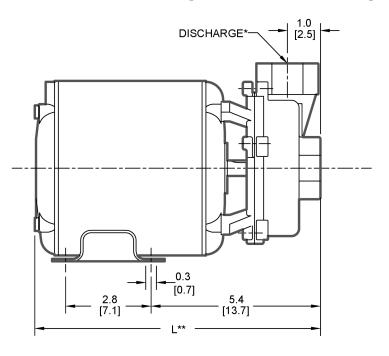


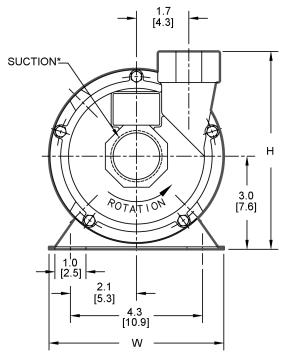
Model 3201-96



General Purpose Laundry Tray Pump

Pump Dimensional & Specification Data





Maximum Solids Handling Capacity: 1/8" Diameter

Model	НР	PH	ENC	Voltage @ 60 Hz	Full Load Amps	SUC*	DIS*	L**	w	н	Ship Wt. (Lbs.)
3201-96	1/4	1	ODP	115	4.5	1¼	1¼	9.2 [23.3]	5.6 [14.2]	6.4 [16.2]	13

^(*) Standard NPT (Female) pipe thread.

(**) This dimension may vary due to motor manufacturer's specifications.

NOTE: Dimensions are in inches [centimeters] and have a tolerance of $\pm 1/4$ ".

NOTE: Electric supply for ALL motors must be within $\pm 10\%$ of nameplate voltage rating (e.g. $230V \pm 10\% = 207$ to 253).

Standard Features

- Cast Aluminum Construction
- Buna-N Mechanical Seal and O-ring
- 1-1/4" NPT Suction and Discharge Ports
- Maximum Working Pressure 50 PSI
- Maximum Temperature 180° F
- Maximum Flow 24 GPM
- Maximum Head 11 Ft.
- Self-cleaning, Semi-open Impeller
- 1725 RPM 1/4 HP 115 VAC Single Phase, Open Drip Proof (ODP) 48Z Frame Motor
- QSP Quick Ship Pumps



400 Spring Street • Royersford, PA 19468 USA

www.amtpump.com • 888-amt-pump (268-7867)

